State Loan Repayment Program Workgroup

November 9th, 2018

Chair: Allison Taylor, Office of Medicaid Policy & Planning

Objectives

- Welcome
- Approval of Minutes from Previous Meeting*
- Re-cap of Previous Work
- Update from Indiana State Department of Health
- Results of Evaluation: Indiana Mental Health and Addiction Services Loan Repayment Assistance Program
- Facilitated Discussion and Voting on Next Steps*
- Closing & Adjourn 11:30am

Welcome

Allison Taylor, Chair

Approval of Previous Meeting Minutes*

Re-cap of Previous Work

Hannah Maxey, Bowen Center for Health Workforce Research & Policy

Previous NHSC-SLRP Award: ISDH

- Indiana had participated in NHSC-SLRP (federal match program) in previous years
- Previous initiatives were suspended as of 8/31/11 due to the lack of required state dollars to match the SLRP federal funds.¹
- Update to be provided by state health department

Current Statute: Commission for Higher Education

Primary Care Physician Loan Forgiveness Program

- IC 21-13-6
- Status: Not currently funded

Primary Care Shortage Area Scholarship

- IC 21-13-9
- Status: \$2,000,000 appropriated annually through
 Tobacco Master Settlement Agreement Fund

Persistent Interest in Financial Recruitment/Retention Strategies for Indiana Health Professions

- (see handout) 10 bills introduced from 2014 2018
- Commonalities between initiatives:
 - Generally profession- or discipline-specific
 - Majority proposed funding from state General Fund

Updates from the Indiana State Department of Health

Ann Alley, Director, Chronic Disease, Primary Care & Rural Health Division at Indiana State Department of Health

State Loan Repayment Program (SLRP)

Ann Alley & Brachston Grubbs Primary Care Office 11/8/2018



SLRP Purpose

- Increase the number of health professionals in Indiana's Health Professional Shortage Areas (HPSAs)
- Assist health care entities facing recruitment and retention challenges

Indiana State

Department of Health

Serve as a pilot to inform future state loan repayment efforts

Funding

- Indiana has received \$300,000 from HRSA to be matched with \$300,000 of state funds for a total repayment pool of \$600,000 per year
- We anticipate making 30 awards in the first year of the 4-year grant



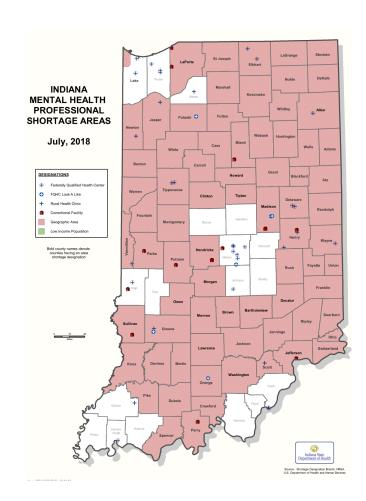
Site Eligibility

- The practice sites that will be supported by SLRP include Federally Qualified Health Centers (FQHC), FQHC Look-a-Likes, Rural Health Clinics, Community Mental Health Centers, Mobile units, Critical Access Hospitals, and private mental health
- HPSA designation must match the type of provider being funded through SLRP—primary care, mental health, dental



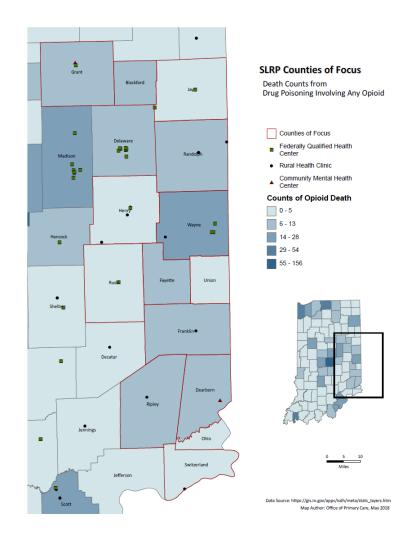
Mental Health HPSA

- 46 out of 48 Rural Indiana Counties
- Designated by:
 - Population to provider ratio
 - % population at 100% FLP
 - Alcohol Abuse
 - Substance Abuse
 - Travel Time to NSC



Year 1 Region of Interest

- The top 7 rural counties with opioid related deaths in Indiana in 2016 were: Wayne (28), Grant (11), Randolph (10), Franklin (7), Ripley (7), Blackford (6), and Fayette (6)
- The Health Resources and Services
 Administration (HRSA) has recently
 published a list of various counties
 identified to be in the top 5% of
 vulnerability for opioid use per state.
 Indiana counties on the list that either
 overlap or are in the geographic vicinity
 of the top 7 counties for opioid deaths
 are Fayette, Switzerland, Henry, Ripley,
 and Dearborn



Secondary/Primary Prevention

- Initial region burden too high for immediate primary prevention
- Focus on using providers in local facilities rather than outsourcing
 - Decrease time and travel cost for patient
- Slowly transition to a primary prevention plan that is based on program results

Indiana State

<u>Department of Health</u>

Recruitment strategies

- Foster a competitive applicant pool and increase program participation
- Outreach to HPSAs with scores ineligible for National Health Service Corps Grants (above 5 and under 16)
- Funding to incent behavioral health
 - 100 % funding of alcohol and substance abuse counselors
 - Site matching funds of 10% for all other eligible disciplines

Advisory Committee

- Please join us
- The advisory committee will increase the SLRP's visibility and effectiveness
- Expect letters of invitation before January

Expansion

- Counties in need of secondary prevention are first priority
- As program grows, expansion of a primary prevention plan through all rural counties
- Use contact info on next slide if your county/facility is interested in receiving SLRP funds



Additional Questions

Contact Information:

Brachston Grubbs

Primary Care Office & Database Manager

(317) 234-5673

BGrubbs@isdh.IN.gov



Results of Evaluation: Indiana Mental Health and Addiction Services Loan Repayment Assistance Program

Hannah Maxey, Bowen Center for Health Workforce Research & Policy

Overview of Project

- Indiana Mental Health and Addiction Services LRAP provided financial assistance to 139 behavioral health professionals: 2015-2017
- Evaluation included telephonic survey of 75 LRAP participants

Mental Health and Addiction Services Loan Repayment Assistance

Program Evaluation

November 7, 2018



Prepared for: Indiana Family and Social Services Administration, Division of Mental Health and Addiction Submitted by: Bowen Center for Health Workforce Research & Policy

Program Successes

Prioritizing Indiana Graduates

"I had plans to move to the D.C. area but because of the loan repayment program I was able to fulfill my career goals by continuing to practice in Indiana. For me personally, participation in this program allowed me to fulfill my career goals of teaching future psychologists. I teach psychology students up until licensure and highly encourage the students to consider participating in the Mental Health Loan Repayment Program." (p. 7)

Supporting community-based behavioral health professionals

 68% of participants reported that more than 1/3 of their patients are Indiana Medicaid recipients (p. 9)

Program Successes (Cont.)

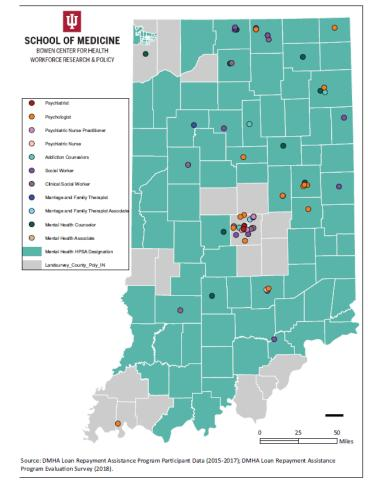
High rate of retention among participants

 ~75% of participants still practice at their service site (p. 10)

Participant Perspective

"[The program] impacted me significantly. I completed the addictions psychiatry fellowship program, am practicing in addiction psychiatry, and am able to build the program at Midtown solely because of my participation in the loan repayment program which allowed me to complete the addictions fellowship." (p. 18)

Distribution of Participants (p. 13)



Review of SLRP Workgroup's Previous Work

Previous Work: Reviewed Models for SLRP

- NHSC-SLRP (federal match)
- State-based SLRP
- Mix of both models

Moving forward: Indiana Model(s)

- Federal Match Program Status
 - NHSC SLRP funded for 4 years
 - Federal requirements must be satisfied (clinical health professionals only, feds specify the eligible professions, and sites, federal shortage designations are a requirement)
- QUESTION FOR DISCUSSION
 - Should Indiana pursue development of a State Based SLRP Program?
 - Benefits
 - Challenges

Previous Work: Reviewed Funding Strategies for SLRP

Strategies Reviewed:

- General Fund Appropriation
- Licensing Surcharge
- Foundation
- Employer Match

Strategies Prioritized for State funding:

- Licensing Surcharge
 - Most financially sustainable
 - Most politically feasible
 - Second most Administratively feasible

Licensing Surcharge – Additional Research

- How does Indiana compare? (See handout)
 - Current fees are well below national average
 - Lowest in mid-West with exception of Michigan

Cost of License by License Type

State Physicians Physicia	00 \$325.00 00 \$250.00 0 \$100.00	\$800.00 \$250.00	\$300.00 \$500.00		
Abska \$425.00 \$250.00 \$284.00 \$200.00 \$450.00 \$200.00 \$775.0 \$500.00 \$775.0 \$600.00 \$775.0 \$7	00 \$325.00 00 \$250.00 0 \$100.00 00 \$100.00				
Adrancia \$500.00 \$370.00 \$150.00 \$300.00 \$110.00 \$555.00 \$500.0 \$400.00 \$100.00 \$555.00 \$500.00 \$100.00 \$555.00 \$500.00 \$100.00 \$100.00 \$100.00 \$400.00 \$400.00 \$100.00 \$400.00 \$400.00 \$100.00 \$100.00 \$400.00 \$100.00 \$100.00 \$100.00 \$400.00 \$100.0	00 \$250.00 0 \$100.00 0 \$100.00				
Arkansas \$200.00 \$100.00 \$100.00 \$800.00 \$100.00 \$400.00 <	0 \$100.00 0 \$100.00	\$250.00			
California \$808.00 \$200.00 \$100.00 \$100.00 \$800.00 \$100.00 \$400.0 Colorado \$589.00 \$152.00 \$200.00 \$180.00 \$585.00 \$150.00 \$665.00 \$150.00 \$665.00 \$150.00 \$665.00 \$150.00 \$665.00 \$150.00 \$665.00 \$150.00 \$665.00 \$150.00 \$665.00 \$150.00 \$665.00 \$150.00 \$160.00 \$	0 \$100.00		\$250.00		
Colonado \$569.00 \$262.00 \$180.00 \$180.00 \$565.00 \$150.00 \$565.00 \$150.00 \$565.00 \$150.00 \$565.00 \$150.00 \$565.00 \$150.00 \$263.00 \$150.00 \$150.00 \$312.00 \$89.00 \$263.00 \$263.00 \$100.00 \$235.00 \$313.00 \$305.00 \$305.00 \$205.00 <t< td=""><td></td><td>\$100.00</td><td>\$100.00</td></t<>		\$100.00	\$100.00		
Conneticut \$655.00 \$190.00 \$200.00 \$180.00 \$585.00 \$150.00 \$655.00 Delaware \$378.00 \$203.00 \$156.00 \$156.00 \$312.00 \$880.00 \$243.0 Florida \$429.00 \$200.00 \$100.00 \$100.00 \$255.00 \$135.00 \$315.00	\$70.00	\$130.00	\$200.00		
Delaware \$378.00 \$203.00 \$156.00 \$156.00 \$312.00 \$89.00 \$263.0 Rorida \$429.00 \$200.00 \$100.00 \$100.00 \$255.00 \$135.00 \$305.0			\$70.00		
Rorida \$429.00 \$200.00 \$100.00 \$100.00 \$255.00 \$135.00 \$305.0		\$315.00	\$315.00		
		\$236.00	\$236.00		
Georgia \$500.00 \$200.00 \$75.00 \$75.00 \$3.035.00 \$1.035.00 \$1.000		\$105.00	\$205.00		
		\$100.00			
Hawaii \$344.00 \$182.00 \$40.00 \$40.00 \$173.00 \$120.00 \$50.0		\$50.00	\$60.00		
Idaho \$500.00 \$200.00 \$90.00 \$90.00 \$300.00 \$150.00 \$250.0	0 \$45.00	\$75.00	\$75.00		
Illinois \$700 \$500.00 \$125.00 \$125.00 \$300.00 \$100.00 \$100.0	00 \$50.00	\$100.00	\$150.00		
Indiana \$250.00 \$100.00 \$50.00 \$50.00 \$250.00 \$100.00 \$100.0	00 \$50.00	\$50.00	\$50.00		
lowa \$505.00 \$120.00 \$81.00 \$81.00 \$550.00 \$200.00 \$120.0	00 \$120.00	\$120.00	\$120.00		
Kansas \$300.00 \$200.00 \$50.00 \$50.00 \$300.00 \$131.00 \$225.0	00 \$100.00	\$100.00	\$100.00		
Kentucky \$300.00 \$100.00 \$165.00 \$165.00 \$325.00 \$125.00 \$200.0	0 \$200.00	\$175.00	\$150.00		
Louisiana \$382.00 \$275.00 \$100.00 \$100.00 \$2,150.00 \$930.00					
Maine \$700.00 \$200.00 \$100.00 \$100.00 \$440.00 \$140.00 \$250.0	00 \$70.00	\$250.00	\$250.00		
Maryland \$790.00 \$225.00 \$100.00 \$100.00 \$300.00 \$275.00 \$300.0	00 \$75.00	\$200.00	\$200.00		
Massachusetts \$60 0.00 \$225.00 \$180.00 \$180.00 \$66 0.00 \$126.00 \$270.0	00	\$117.00	\$117.00		
Michigan \$151.50 \$95.40 \$126.00 \$126.00 \$302.25 \$79.50 \$179.0	5 \$42.40	\$90.10	\$121.90		
Minnesota \$392.00 \$255.00 \$105.00 \$105.00 \$340.00 \$147.00 \$500.0	00 \$238.50	\$125.00	\$250.00		
Mississippi \$550.00 \$60.00 \$100.00 \$2,500.00 \$750.00 \$300.0	00		\$220.00		
Missouri \$75.00 \$25.00 \$55.00 \$51.00 \$230.00 \$155.00 \$150.00	00 \$60.00	\$100.00	\$100.00		
Montana \$560.00 \$500.00 \$200.00 \$200.00 \$175.00 \$175.00	00 \$200.00	\$200.00	\$200.00		
Nebraska \$300.00 \$150.00 \$68.00 \$165.00 \$110.00 \$183.0	00 \$50.00	\$50.00	\$50.00		
Nevada \$1,475.00 \$750.00 \$95.00 \$105.00 \$1,200.00 \$600.00 \$500.	00 \$36.25	\$75.00	\$75.00		
New Hampshire \$300.00 \$115.00 \$120.00 \$120.00 \$100.00 \$300.0	00 \$150.00	\$150.00	\$150.00		
New Jersey \$325.00 \$125.00 \$100.00 \$100.00 \$125.00 \$75.00 \$125.0	00 \$75.00	\$75.00	\$75.00		
New Mexico \$400.00 \$150.00 \$100.00 \$250.00 \$400.00 \$125.0	00 \$100.00	\$150.00	\$150.00		
New York \$735.00 \$185.00 \$143.00 \$377.00 \$128.00 \$294.0	0 \$294.00	\$371.00	\$371.00		
North Carolina \$350.00 \$100.00 \$2,000.00 \$750.00 \$100.0			\$238.00		
North Dakota \$205.00 \$55.00 \$50.00 \$1,200.00	\$100.00	\$450.00	\$150.00		
Ohio \$308.50 \$503.50 \$118.50 \$135.00 \$454.00 \$184.00 \$300.0	00 \$80.00	\$80.00	\$100.00		
Oklahoma \$500.00 \$150.00 \$70.00 \$70.00 \$500.00 \$150.00 \$300.0	0 \$150.00	\$150.00	\$150.00		
Oregon \$275.00 \$293.00 \$145.00 \$345.00 \$180.00 \$350.0		\$215.00	\$215.00		
Pennayiyania \$55.00 \$55.00 \$50.00 \$52.00 \$42.00	0 2400.00	2223.00	J213.00		
Shode Island \$1,090.00 \$110.00 \$45.00 \$135.00 \$925.00 \$70.00 \$230.0	0 \$70.00	\$130.00	\$70.00		
South Carolina \$580.00 \$120.00 \$75.00 \$75.00 \$300.00 \$150.00 \$500.0		\$100.00	\$100.00		
South Diskota \$90.00 \$90.00 \$150.00 \$300.00		\$100.00	\$100.00		
3000 3000 3100000 310000 31000 31000 31000 31000 31000 31000 31000 31000 31000 310000 31000 31000 31000 31000 31000 31000 31000 31000 31000 310000 310000 3100000 310000 310000 310000 310000 3100000 31000000 3100000000	0 \$210.00	\$100.00	\$100.00		
Texas \$1,002.00 \$220.00 \$115.00 \$1,500 \$641.00 \$600.0	0 \$106.00	\$98.00	\$98.00		
		\$120.00	\$85.00		
		\$125.00	\$125.00		
Virginia \$302.00 \$170.00 \$190.00 \$500.00 \$275.00 \$200.0		\$175.00	\$175.00		
Washington \$491.00 \$116.00 \$125.00 \$120.00 \$500.00 \$100.00 \$206.0	0 \$216.00	\$306.00	\$191.00		
West Virginia \$400.00 \$250.00 \$185.00 \$75.00					
Wisconsin \$150.00 \$150.00 \$90.00 \$90.00 \$198.00 \$150.00 \$165.0		\$75.00	\$75.00		
Wyoming \$600.00 \$135.00 \$135.00 \$370.00 \$200.00 \$275.0		\$150.00	\$150.00		
AVERAGE COST \$466.85 \$206.43 \$106.88 \$111.52 \$645.83 \$227.17 \$275.1	11 \$142.74	\$165.07	\$160.73		
: unable to find information	: contiguous state				
: Indiana	: average of all 50 states (if information				

Licensing Surcharge – Considering the strategy

	Prioritized Professions									
Profession	Registered Nurses	Physicians	Physician Assistants	Dentists	Psychologists	Clinical Social Workers	Mental Health Counselors	Marriage Family Therapists	Clinical Addition Counselors	Sum Total of Behavioral Health Board
Number of Licensees at Last Renewal										
Cycle	110,651	27,473	1,346	4,001	1,722	2,460	1,931	911	1,336	
Current License Fee	\$50	\$250	\$100	\$250	\$100	\$50	\$50	\$50	\$50	
Proposed Surcharge										
Proposed Total Fees at Renewal	\$50	\$250	\$100	\$250	\$100	\$50	\$50	\$50	\$50	
Total of Estimated Surcharge Revenues	\$0	\$0	\$0	\$0	\$0	\$0	\$0	\$0	\$0	\$0
Total Surcharge Revenue - All Professions	\$0									

Example Strategy: License Surcharge & State-based SLRP

Select licensed health professions...

Pay a surcharge at time of license renewal...

Surcharge is appropriated in state budget to PROFESSION SPECIFIC REPAYMENT ACCOUNTS



Fee Surcharge:

Health
Professionspecific
Education
Fund

General Licensing

Each profession's licensing revenue goes to a separate fund

Allied Licensed
Healthcare Vocational
Loan Nurse Loan
Repayment
Fund Fund

Registered Nurse Education Loan Repayment Fund Licensed Mental
Health Services
Provider
Education Fund

Physician Corp Loan Repayment Fund

Licensing Surcharge – Considering next steps

- Question for Discussion?
 - Is there interest in developing a multi-profession/discipline strategy for a State-Based SLRP funded through licensing surcharge?
 - Could start with selected professions
 - Could be appropriated to profession specific accounts

Future Meetings

- Monday, November 26th
- **3:00pm-4:30pm**
- Conference Rooms 1&2

Contact Information

For questions, feedback, or public comment, please contact the Bowen Center for Health Workforce Research & Policy.

- <u>bowenctr@iu.edu</u>
- **317.278.4818**